


* PROJECTORS NOT INCLUDED





* PROJECTORS NOT INCLUDED

DM - R1 Last update: March 17, 2022 Type:

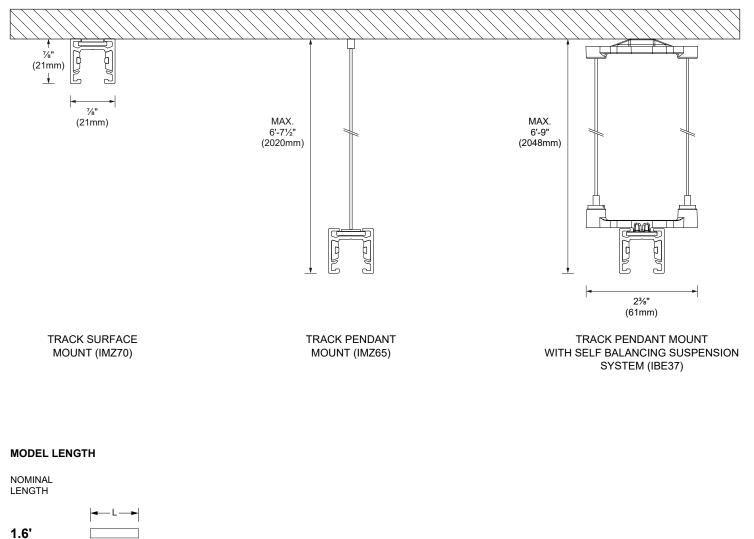
Low voltage track system with professional directional luminaire for commercial and residential applications. The miniature 48V track is designed for ceiling, wall or pendant application (with remote power supply). Ideal for application in exhibition spaces, retail, hospitality and residences. Made of painted extruded aluminum. To obtain continuous lines, straight and corner joints are available with separate codes.

Material:		Extruded aluminum / insulated copper conductor.		
Mounting:		Surface mount or suspended. If required, can be cut on site.		
Electrical:		48V remote LED driver. Maximum of 100W per feed . See remote LED driver options on page 5.		
Dimming:		0-10V Single channel for complete track control. DALI individual luminaire control. See remote LED driver details on page 5.		
Finish:		Track: White or black painted finish. Accessories: White or black color.		
Weight:		0.3lb/ft (0.47kg/m)		
Warranty:		5 year limited warranty.		
Certification:	c UL us	cULus listed for dry location		

Туре:	SPECIFICATION SHEET
Project :	Page: 2 of 5

MODEL AND MOUNTING

MOUNTING



L : 1'-7%" (500mm)

3.3' L : 3'-3¾" (1000mm)



L : 6'-6¾" (2000mm)

9.8'

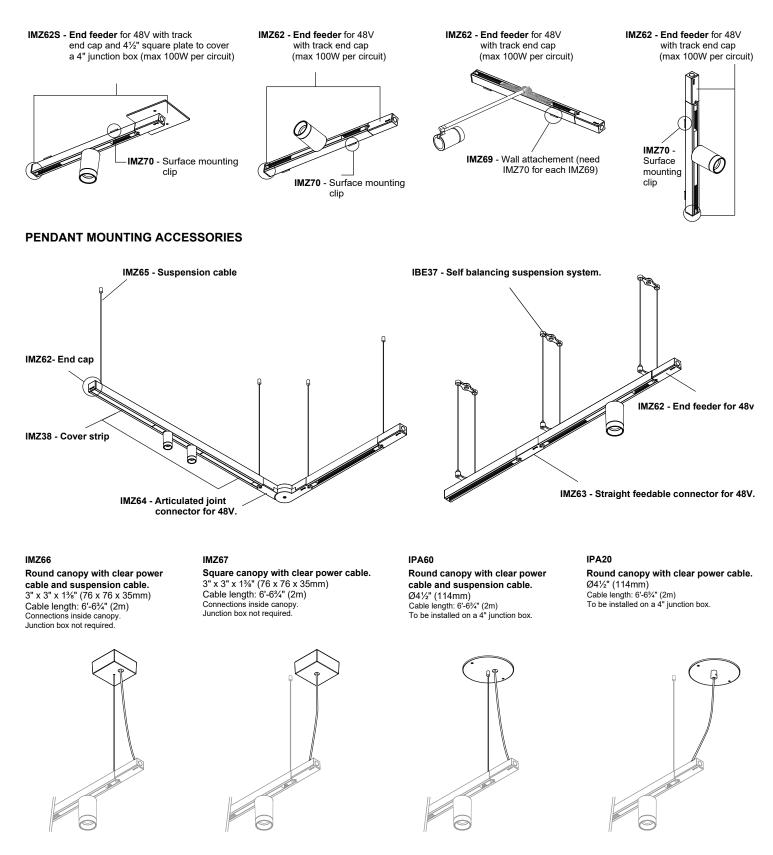
L : 9'-10¹⁄₈" (3000mm)

DM - R1 Last update: March 17, 2022

iGuzzini

Type: Project :

SURFACE MOUNTING ACCESSORIES CEILING AND WALL



Last update: March 17, 2022

iCiuzzini

Due to continuous improvements, the information herein may be changed without notice 9320 Boul. St-Laurent, suite 100, Montréal (Québec) Canada H2N 1N7, P.: 514.523.1339 F.: 514.525.6107 www.iguzzini.com/us/ Type: Project :

ELECTRICAL TRACK COMPONENT (TO BE ORDERED SEPARATELY)	
END FEEDER FOR 48V WITH TRACK END CAP IMZ62-01 - White finish (21mm) IMZ62-02 - Black finish (67mm)	SQUARE CANOPY WITH CLEAR POWER CABLE 3" x 3" x 1¾" (76 x 76 x 35mm) Cable length: 6'-6¾" (2m) Connections inside canopy. 4"Junction box not required. IMZ67-01 - White finish IMZ67-02 - Black finish
END FEEDER FOR 48V SURFACE WITH TRACK END CAP AND 4½" SQUARE PLATE To cover a 4" junction box. IMZ62S-01 - White finish IMZ62S-02 - Black finish 3/4" (21mm) III III III 4½" SQ. STRAIGHT FEEDABLE CONNECTOR FOR 48V	ROUND CANOPY WITH CLEAR POWER CABLE AND SUSPENSION CABLE Ø4½" (114mm) Cable length: 6'-6¾" (2m) To be installed on 4"Junction box. IPA60-01 - White finish IPA60-02 - Black finish
IMZ63-01 - White finish 3-3/8" IMZ63-02 - Black finish Imzer = 1	ROUND CANOPY WITH CLEAR POWER CABLE Ø4½" (114mm) Cable length: 6'-6¾" (2m) To be installed on 4"Junction box.
ARTICULATED JOINT CONNECTOR FOR 48V IMZ64-01 - White finish IMZ64-02 - Black finish IMZ64-02 - Black finish IMZ64-02 - Black finish	PA20-01 - White millin IPA20-02 - Black finish PENDANT AND SURFACE MOUNTING COMPONENT (TO BE ORDERED SEPARATELY)
BALL JOINT - GEARED FOR POWER SUPPLY Cable length: 6'-6¾" (2m) IMZ99-01 - White finish IMZ99-02 - Black finish	SELF BALANCING SUSPENSION SYSTEM Cable length: 6'-6¾" (2m) Minimum of 2 systems required per 39" (1 m) of track Refer to installation sheet for more details IBE37-01 - White finish IBE37-02 - Black finish
TRACK ACCESSORY (TO BE ORDERED SEPARATELY) COVER STRIP KIT 2 pcs of 39" (1m). Cuttable on site	SUSPENSION CABLE Cable length: 6'-6 ³ /4" (2m) Minimum of 2 cables required per 39" (1 m) of track Refer to installation sheet for more details
 IMZ38-01 - White finish IMZ38-02 - Black finish 	WALL ATTACHMENT FOR LOW VOLTAGE TRACK Track usage position at right angle to wall Refer to installation sheet for more details
ELECTRICAL PENDANT COMPONENT (TO BE ORDERED SEPARATELY)	IMZ69-02 - Black finish
SQUARE CANOPY WITH CLEAR POWER CABLE AND SUSPENSION CABLE 3" x 3" x 1%" (76 x 76 x 35mm)Cable length: 6'-6¾" (2m) Connections inside canopy. 4"Junction box not required IMZ66-01 - White finish IMZ66-02 - Black finish	SURFACE MOUNTING CLIP Minimum of 2 clips required per 39" (1 m) of track Refer to installation sheet for maximum load IMZ70-00

DM - R1 Last update: March 17, 2022

Page: 5 of 5

ORDERING INFO

ITR - LV 48 - FIXTURE	-			
MODEL				
ITR-LV				
LENGTH				
1.6 - (500mm)	3.3 - (1000mm)	6.5 - (2000mm)	9.8 - (3000mm)	
VOLTAGE				
48 - 48V				
FINISH				
01 - White	02 - Black			

REMOTE LED DRIVER OPTION (TO BE ORDERED SEPARATELY)

Requirement: Max 100W per circuit.

Watts	Min Watts	Voltage	Rated	Dimming protocol	Dimming range	Dimension	Max distance*
	4444-0048-035-UNV-ND						
35	_	120-277V	Indoor	None	—	6"x 4"x 3" (152 X 102 X 76mm)	98ft (30m)
	4444-0048-072-UNV-ND						
72	—	120-277V	Indoor	None	—	6"x 4"x 3" (152 X 102 X 76mm)	98ft (30m)
	4450-0048-096-UNV-ND						
96	4.8W	120-277V	Indoor	None	—	8"x 8"x 4" (203 X 203X 102mm)	98ft (30m)
	4451-0048-100-UNV-TD10						
100	_	120-277V	Indoor	0-10V	Down to ±6%	18" x 4" x 4" (457 x 102 x 102mm)	98ft (30m)
	4451-0048-100-UNV-TDA**						
100	_	120-277V	Indoor	Dali	Down to ±6%	18" x 4" x 4" (457 x 102 x 102mm)	98ft (30m)
	4546-0048-200-2C-UNV-ND						
200	—	120-277V	Outdoor	None	_	13"x 5"x 3" (330 X 127 X 76mm)	2 x 98ft (30m)

*Calculated for 16 or 18 awg cable. Refer to instruction sheet INS-294. Total length is for cable + track. **DALI Up to 20 individual fixture addressing and control.

iGuzzini