Design iGuzzini iGuzzini

Last information update: May 2025

Product configuration: RC86

RC86: 596X596 - Sound-absorbent - warm white - MPO screen UGR<19 - DALI



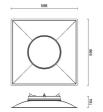
Product code

RC86: 596X596 - Sound-absorbent - warm white - MPO screen UGR<19 - DALI

Technical description

596x596 mm luminaire for pendant installation or surface-mounted on a modular grille - LED lamp with high colour rendering index; 3000K warm white colour tone emission. Body made of thermal insulating, sound-absorbent, 85% recycled polyester fibre material. OEKO-TEX certified, standard 100, class I, hypoallergenic, skin contact safe product. Waterproof, breathable, non putrescible panel. Product with high efficiency LED complete with MPO screen for UGR<19 L<3000 cd/mq α > 65° emission, for use in environments with video monitors in compliance with EN 12464-1. The DALI driver is free to be placed inside the the installation compartment as shown on the instruction sheet. Option of recessed installation in plasterboard ceilings using a frame to be ordered as an accessory. The product can be pendant-mounted using accessories to be ordered separately.

Surface-mounted on 600x600 mm modular panels. Recessed in plasterboard false ceilings using a frame accessory to be ordered separately. Pendant-mounted using accessories to be ordered separately.



Colour

White (01) | Grey (15) | Blue (16) | Light green (81)

Weight (Kg)

Wiring

Product complete with DALI components. The electrical cables used are made of a "halogen free" material. (This means that the cables do not contain any halogen materials that in the event of a fire do not emit toxic or corrosive gases and only a small quantity of opaque fumes).

Notes

See graph for acoustic calculation in Documentation Other colours and customised features are available on request. TPb rated









On the visible part of









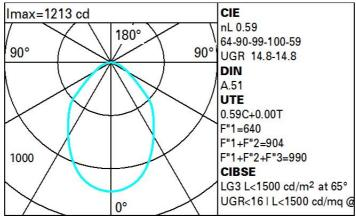




Technical data

Im system:	2095	Colour temperature [K]:	3000	
W system:	23.5	MacAdam Step:	3	
Im source:	3550	Life Time LED 1:	> 50,000h - L90 - B10 (Ta 25°C)	
W source:	21	Voltage [Vin]:	230	
Luminous efficiency (lm/W,	89.1	Lamp code:	LED	
real value):		Number of lamps for optical	1	
Im in emergency mode:	-	assembly:		
Total light flux at or above	0	ZVEI Code:	LED	
an angle of 90° [Lm]:		Number of optical	1	
		Number of optical	I .	
Light Output Ratio (L.O.R.)	59	assemblies:	ı	
Light Output Ratio (L.O.R.) [%]:	59	•	DALI-2	

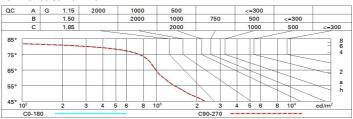
Polar



Utilisation factors

R	77	75	73	71	55	53	33	00	DRR
K0.8	43	38	35	32	37	34	34	30	52
1.0	47	42	39	36	42	38	38	35	59
1.5	52	49	46	43	48	45	45	42	70
2.0	55	53	50	48	52	49	49	46	78
2.5	57	55	53	51	54	52	51	49	83
3.0	58	57	55	53	55	54	53	51	86
4.0	60	58	57	56	57	56	55	53	90
5.0	61	59	58	57	58	57	56	54	92

Luminance curve limit



Corre	ected UC	R values	a (at 355)	0 Im bar	e lamp lu	eu oni mu	flux)				
Rifle	ct.:										
ceil/cav walls work pl. Room dim		0.70	0.70	0.50	0.50	0.30	0.70	0.70	0.50	0.50	0.30
		0.50 0.20	0.30	0.50 0.20	0.30	0.30	0.50 0.20	0.30	0.50	0.30 0.20	0.30
								0.20			
		viewed					viewed				
х у		crosswise					endwise				
2H	2H	13.1	14.1	13.4	14.4	14.6	13.1	14.1	13.4	14.4	14.
	ЗН	13.9	14.8	14.2	15.1	15.4	13.4	14.3	13.7	14.5	14.
	4H	14.1	15.0	14.5	15.3	15.6	13.4	14.3	13.8	14.6	14.
	бН	14.2	15.0	14.6	15.3	15.7	13.4	14.2	13.8	14.5	14.
	HS	14.2	14.9	14.6	15.3	15.6	13.4	14.1	13.8	14.5	14.
	12H	14.2	14.9	14.5	15.2	15.6	13.4	14.1	13.8	14.4	14.
4H	2H	13.4	14.3	13.8	14.6	14.9	14.1	15.0	14.5	15.3	15.
	ЗН	14.4	15.1	14.8	15.4	15.8	14.6	15.3	15.0	15.6	16.
	4H	14.7	15.4	15.1	15.7	16.1	14.7	15.4	15.1	15.7	16.
	6H	14.8	15.4	15.3	15.8	16.2	14.8	15.4	15.3	15.8	16.
	HS	14.8	15.3	15.3	15.7	16.2	14.8	15.3	15.3	15.7	16.
	12H	14.8	15.2	15.2	15.7	16.1	14.8	15.2	15.2	15.7	16.
нв	4H	14.8	15.3	15.3	15.7	16.2	14.8	15.3	15.3	15.7	16.
	6H	15.0	15.4	15.4	15.8	16.3	14.9	15.3	15.4	15.8	16.
	HS	14.9	15.3	15.4	15.7	16.3	14.9	15.3	15.4	15.7	16.
	12H	14.9	15.2	15.4	15.7	16.2	14.9	15.2	15.4	15.7	16.
12H	4H	14.8	15.2	15.2	15.7	16.1	14.8	15.2	15.2	15.7	16.
	6H	14.9	15.3	15.4	15.8	16.3	14.9	15.2	15.4	15.7	16.
	HS	14.9	15.2	15.4	15.7	16.2	14.9	15.2	15.4	15.7	16.
Varia	tions wi	th the ob	server p	noitieo	at spacin	ıg:					
S =	1.0H	0.5 / -0.6					0.5 / -0.6				
	1.5H	1.0 / -1.4					1.0 / -1.4				
	2.0H	2.0 / -1.8					2.0 / -1.8				