iGuzzini

Last information update: June 2025

Product configuration: PW25

PW25: Robin spotlight Ø62 for installation on a 48V low voltage track - DALI Powerline



Product code

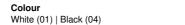
PW25: Robin spotlight Ø62 for installation on a 48V low voltage track - DALI Powerline

Technical description

Miniaturised adjustable spotlight with adapter for installation on a 48V Filorail low voltage track. The thermoplastic adapters are designed so they can be installed even in the curved track sections. Die-cast aluminium body with an ideal passive dissipation system to guarantee a long life and effective heat management. Driver circuit with DALI Powerline technology that allows each spotlight on the track to be adjusted independently. This offers a remarkable level of flexibility and lighting control. The swivel joints allow the spotlight to be rotated by 360° and tilted by 160°. The set back position of the optic unit guarantees a high level of visual comfort. A high definition thermoplastic lens with the option of using additional accessories to create other light effects. A rapid toolfree system for connecting the adapter electrically and mechanically to the track.

Installation

On a low voltage Filorail track. A tool-free system for connecting the product electrically and mechanically to the track.



Weight (Kg) 0.75

Wiring

LED driver integrated in product body - direct connection on 48V track. Track power supply unit to be ordered separately.

Complies with EN60598-1 and pertinent regulations



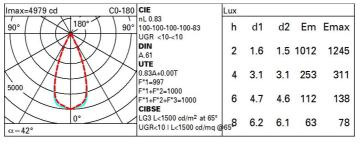






Technical data					
Im system:	2233	Colour temperature [K]:	3000		
W system:	24.6	MacAdam Step:	2		
Im source:	2690	Life Time LED 1:	> 50,000h - L90 - B10 (Ta 25°C)		
W source:	24	Voltage [Vin]:	48		
Luminous efficiency (Im/W,	90.8	Lamp code:	LED		
real value):		Number of lamps for optical	1		
Im in emergency mode:	-	assembly:			
Total light flux at or above	0	ZVEI Code:	LED		
an angle of 90° [Lm]:		Number of optical	1		
Light Output Ratio (L.O.R.)	83	assemblies:			
[%]:		Power factor:	See installation instructions		
Beam angle [°]:	42°	Control:	DALI		
CRI (minimum):	90				

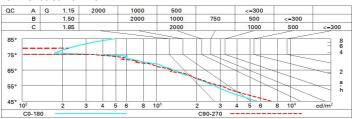
Polar



Utilisation factors

R	77	75	73	71	55	53	33	00	DRR
K0.8	75	71	68	66	70	68	68	65	78
1.0	78	75	72	70	74	72	71	69	83
1.5	82	79	77	76	79	77	76	74	89
2.0	85	83	81	80	82	80	79	77	93
2.5	86	85	84	83	84	83	82	79	96
3.0	87	86	85	85	85	84	83	81	98
4.0	88	87	87	86	86	86	84	82	99
5.0	89	88	88	88	87	86	85	83	100

Luminance curve limit



Corre	cted UC	R value:	s (at 269	0 lm bar	e lamp li	um ino us	flux)				
Rifled	et.:										
ceil/cav walls work pl. Room dim		0.70	0.70	0.50	0.50	0.30	0.70	0.70	0.50	0.50	0.30
		0.50	0.30	0.50 0.20	0.30 0.20	0.30 0.20	0.50 0.20	0.30 0.20	0.50 0.20	0.30 0.20	0.30
		X	У	crosswise					endwise		
2H	2H	6.7	7.3	7.0	7.5	7.7	7.0	7.6	7.3	7.8	8.
	ЗН	6.6	7.1	6.9	7.4	7.6	6.9	7.4	7.2	7.7	8.6
	4H	6.5	7.0	6.9	7.3	7.6	6.9	7.3	7.2	7.6	7.9
	бН	6.4	6.9	6.8	7.2	7.5	6.8	7.2	7.1	7.5	7.9
	HS	6.4	8.6	6.8	7.1	7.5	6.7	7.2	7.1	7.5	7.8
	12H	6.4	8.6	6.7	7.1	7.5	6.7	7.1	7.1	7.4	7.8
4H	2H	6.5	7.0	6.9	7.3	7.6	6.9	7.3	7.2	7.6	7.9
	ЗН	6.4	8.6	6.8	7.1	7.5	6.7	7.1	7.1	7.5	7.8
	4H	6.3	6.7	6.7	7.0	7.4	6.7	7.0	7.0	7.4	7.8
	6H	6.2	6.5	6.7	6.9	7.4	6.6	6.9	7.0	7.3	7.7
	HS	6.2	6.5	6.6	6.9	7.3	6.5	6.8	7.0	7.2	7.7
	12H	6.1	6.4	6.6	8.6	7.3	6.5	6.7	6.9	7.2	7.0
нв	4H	6.2	6.5	6.6	6.9	7.3	6.5	6.8	7.0	7.2	7.6
	6H	6.1	6.3	6.6	6.8	7.2	6.4	6.7	6.9	7.1	7.6
	HS	6.0	6.2	6.5	6.7	7.2	6.4	6.6	6.9	7.0	7.5
	12H	6.0	6.2	6.5	6.6	7.2	6.3	6.5	6.8	7.0	7.5
12H	4H	6.1	6.4	6.6	6.8	7.3	6.5	6.7	6.9	7.2	7.6
	6H	6.0	6.2	6.5	6.7	7.2	6.4	6.6	6.9	7.0	7.5
	HS	6.0	6.2	6.5	6.6	7.2	6.3	6.5	6.8	7.0	7.5
Varia	tions wi	th the ol	oserver	osition	at spacir	ng:	-				
S =	1.0H	6.3 / -8.7					6.2 / -8.8				
	1.5H	9.1 / -10.8					9.0 / -11.3				