
Palco Recessed / Surface



Last information update: February 2025

Product configuration: QC46

QC46: Palco linear surface 3 x Ø37 - flood - remote driver



Product code

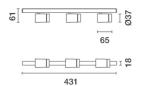
QC46: Palco linear surface 3 x Ø37 - flood - remote driver

Technical description

Linear luminaire for surface installation with 3 miniaturised adjustable spotlights. Spotlight bodies with a die-cast aluminium dissipation system - cast zamak rotation units - shaped steel fixing plate - extruded aluminium linear surface structure with mechanical coupling system - thermoplastic side end caps. The spotlight swivel joints allow the spotlight to be rotated by 360° and tilted by 90°. The set back position of the optic units guarantees a high level of visual comfort with thermoplastic high definition lenses. Ballast not included, available with separate code.

Installation

Installation surface plate fastening - structure attached using a mechanical locking mechanism - insertion of side end caps. This specific locking system can be installed next to linear versions so as to create a continuous external line.



Colour

White (01) | Black (04)

Weight (Kg)

0.46

Mounting

wall surface|ceiling surface

Wiring

Output cables for connecting to power supply line.

Notes

Technical and anti-glare accessories available.

Complies with EN60598-1 and pertinent regulations











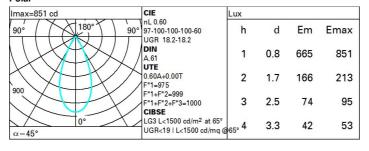




Technical data

Im system:	1404	CRI (minimum):	90
W system:	24.3	Colour temperature [K]:	3000
Im source:	780	MacAdam Step:	2
W source:	8.1	Life Time LED 1:	> 50,000h - L90 - B10 (Ta 25°C)
Luminous efficiency (lm/W,	57.8	Lamp code:	LED
real value):		Number of lamps for optical	1
Im in emergency mode:	-	assembly:	
Total light flux at or above	0	ZVEI Code:	LED
an angle of 90° [Lm]:		Number of optical	3
Light Output Ratio (L.O.R.)	60	assemblies:	
[%]:		LED current [mA]:	650
Beam angle [°]:	45°		

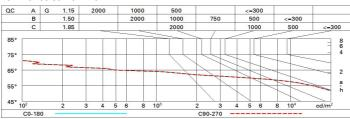
Polar



Utilisation factors

R	77	75	73	71	55	53	33	00	DRR
K0.8	54	51	49	47	50	48	48	46	77
1.0	56	53	51	50	53	51	51	49	81
1.5	59	57	55	54	56	55	54	53	88
2.0	61	59	58	57	59	58	57	55	92
2.5	62	61	60	59	60	59	59	57	95
3.0	63	62	61	61	61	61	60	58	97
4.0	64	63	63	62	62	62	61	59	99
5.0	64	64	63	63	63	62	61	60	100

Luminance curve limit



Corre	cted UC	R value	at 780	lm bare	lamp lur	mino us f	lux)					
Rifle	et.:											
ceil/cav walls work pl. Room dim x y		0.70	0.70	0.50	0.50	0.30	0.70	0.70	0.50	0.50	0.30	
		0.50	0.30	0.50 0.20	0.30	0.30 0.20	0.50 0.20	0.30	0.50 0.20	0.30	0.30	
								0.20				
		viewed crosswise					viewed					
							endwise					
2H	2H	18.8	19.4	19.1	19.6	19.9	18.8	19.4	19.1	19.6	19.	
	ЗН	18.6	19.2	18.9	19.5	19.8	18.7	19.2	19.0	19.5	19.	
	4H	18.6	19.1	18.9	19.4	19.7	18.6	19.1	18.9	19.4	19.	
	бН	18.5	19.0	18.8	19.3	19.6	18.5	19.0	18.8	19.3	19.	
	HS	18.4	18.9	18.8	19.2	19.6	18.5	18.9	18.8	19.3	19.	
	12H	18.4	18.9	18.8	19.2	19.5	18.4	18.9	18.8	19.2	19.	
4H	2H	18.6	19.1	18.9	19.4	19.7	18.6	19.1	18.9	19.4	19.	
	ЗН	18.4	18.9	18.8	19.2	19.6	18.4	18.9	18.8	19.2	19.	
	4H	18.3	18.7	18.7	19.1	19.5	18.3	18.7	18.7	19.1	19.	
	6H	18.2	18.6	18.7	19.0	19.4	18.2	18.6	18.7	19.0	19.	
	HS	18.2	18.5	18.6	18.9	19.4	18.2	18.5	18.6	18.9	19	
	12H	18.2	18.4	18.6	18.9	19.3	18.2	18.4	18.6	18.9	19	
вн	4H	18.2	18.5	18.6	18.9	19.4	18.2	18.5	18.6	18.9	19	
	6H	18.1	18.4	18.6	18.8	19.3	18.1	18.4	18.6	18.8	19	
	HS	18.1	18.3	18.5	18.7	19.2	18.1	18.3	18.5	18.7	19.	
	12H	18.0	18.2	18.5	18.7	19.2	18.0	18.2	18.5	18.7	19.	
12H	4H	18.2	18.4	18.6	18.9	19.3	18.2	18.4	18.6	18.9	19	
	бН	18.1	18.3	18.5	18.7	19.2	18.1	18.3	18.5	18.7	19.	
	HS	18.0	18.2	18.5	18.7	19.2	18.0	18.2	18.5	18.7	19.	
Varia	tions wi	th the ob	server p	osition	at spacin	g:						
S =	1.0H	5.2 / -8.8					5.2 / -8.8					
	1.5H		8.0 / -22.1					8.0 / -22.1				